



0.6mm Standard Deviation for 1km Double-run Leveling







The SDL30 digital level makes accurate distance measuring easy. Simply aim at the unique RAB-Code staff, adjust the focus and press a single button to accurately measure height and distance. The results are shown on the LCD display and recorded in the internal memory – making the SDL30 the ideal instrument for quick and easy leveling.

Quick and Easy

This extremely simple and efficient digital level was designed primarily for height and distance measurement. Measurements are made within three seconds of pressing a single button and are immediately stored in the internal memory.



Accurate

The SDL30 employs a CCD camera to read Sokkia's unique RAB-Code (RAndom Bidirectional Code) pattern that is immediately processed by an integrated processor. Even an inexperienced



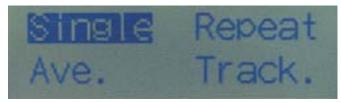
operator can make accurate measurements, and automatic operation eliminates conventional errors arising from misreading or variant results. Extensive field-testing has proven high accuracy with a standard deviation of only 0.6mm for 1km double-run leveling using invar staves, and 1mm using fiberglass staves. The SDL30 has a distance accuracy equivalent to ±1cm at 10m (0.4in. at 33ft.) and ±5cm at 50m (2in at 160ft.).



Wide Range of Operability

The SDL30 can be used in a wide range of situations from low lighting to direct sunshine. Artificial lighting presents no problems allowing operation indoors or in tunnels. Measurements can even be performed in the dark using a small flashlight. The SDL30 is designed to provide consistent accuracy under different lighting conditions and harsh environments such as uneven lighting, heat shimmer and vibration.

Four Measurement Modes



Four measurement modes are available: Single-Fine, Repeat-Fine, Average and Tracking.

RAB-Code Staves are Ideal in the Field

Sokkia staves feature high accuracy along with lightweight portability and durable construction. Invar and fiberglass have been selected for their superior strength-to-weight ratio, unparalleled durability, and the latest in printing technology is employed to ensure accuracy.

Sokkia's unique RAB-Code (RAndom Bi-directional Code) enhances measurement capabilities in a wide range of situations while assuring the highest accuracy of measurement.

Staves can be held upside down to measure height from the ceiling and the SDL30 automatically identifies staff attitude and indicates the measurement accordingly. RAB-Code staves are available up to 5.0m (16.7ft.) facilitating operation with steep slopes.

The SDL30 Digital Level combines user-friendly convenience and performance in one compact body.



Water and Shock Resistant Construction

The SDL30 conforms to IPX4 (IEC 60529) standards. The main unit is protected against splashes from all directions. Sudden showers are no longer a reason to

panic. In addition, Sokkia's proven shock-resistant pendulum compensator with magnetic damping system ensures accuracy and dependability.


The Digital Advantage

The SDL30 is equipped with a host of easy-to-use calculation functions. You can now leave your calculator in the office.


- Height difference: Calculate the difference between Backsight and Foresight. Calculate multiple Foresights in succession by fixing the Backsight point.
- Elevation: Input the Backsight elevation to calculate the Foresight height in elevation.
- Setting-out: Setting-out can be performed in three ways: height difference, elevation and horizontal distance.



Height difference measurement




Elevation measurement



Reticle cross-hair adjustment







Setting-out measurement

Data Storage and Transfer

An internal memory stores up to 2000 data points in a maximum of 20 job files. Point numbers can be defined and data attributes can be selected and checked during operation or after completion either automatically or using the instrument keys. The SDL Tool software utility allows easy data export from the SDL30 to a PC in CSV format. In addition, internal memory makes it possible to set up double-run leveling.





Advanced Power System

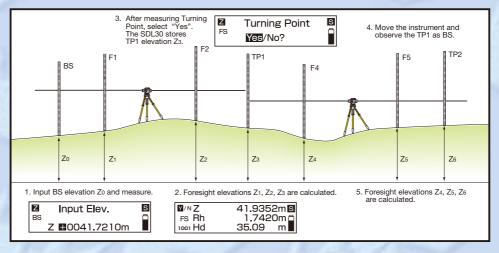
The SDL30 is powered by one BDC46A Lithium-ion battery. It provides a continuous supply of power for over 8.5 hours and is fully compatible with Series10 and Series30R total stations. The battery is fully recharged in less than two hours meaning you can maximize your time in the field.



SDL30 Applications

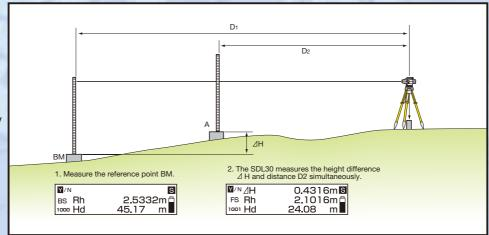
Measuring Elevation

The Elevation
Measurement function
automatically
calculates the elevation
of ground points. Enter
the Backsight (BS)
elevation and start
measuring. The SDL30
also records the
elevation of each
Turning Point (TP)
allowing the instrument
to be repositioned to
continue measurement.



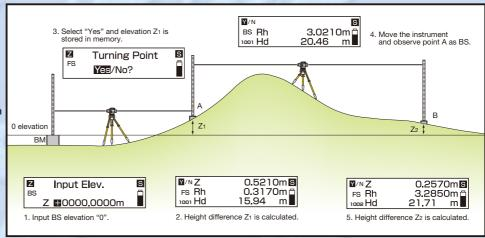
Measuring Height Differences

The Height Difference function automatically calculates the height difference between Foresight (FS) and Backsight (BS) points. Measurements are performed in 0.1 or 1mm / 0.001 or 0.01ft.



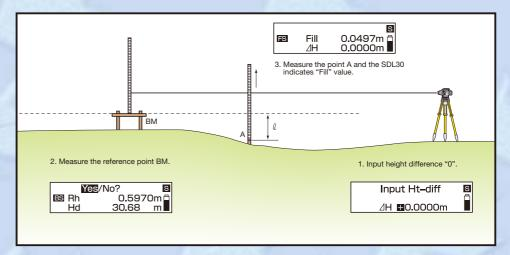
Measuring Height Difference with Multiple Instrument Positions

Enter "0" for the BS elevation using the Elevation Measurement function to measure the height difference between BS and FS. The SDL30 can be repositioned, enhancing operability for wide area surveys or in the case of obstacles.



Leveling

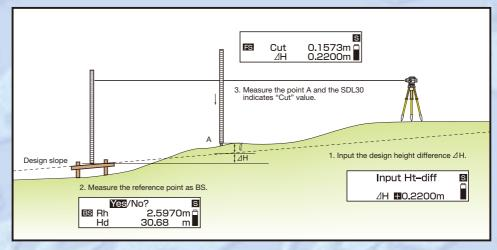
The Setting Out Height Difference function makes ground leveling a snap. The SDL30 indicates the cut or fill value for each point.



SDL30 Applications

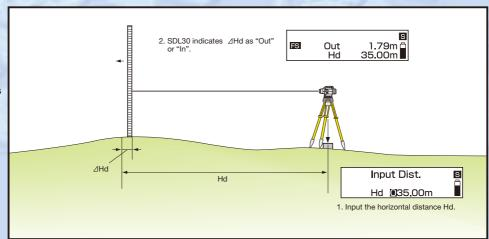
Slope Setting

Set slopes with the utmost of ease using "Setting Out Height Difference". The SDL30 automatically calculates the cut or fill values from the reference point. Measurements are performed in 0.1 or 1mm / 0.001 or 0.01ft.



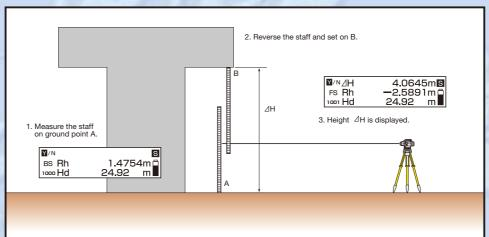
Setting Out with Horizontal Distance

Find the ground point at a specified distance by entering the horizontal distance from the instrument center. This is useful for determining instrument position between two staves or locating a staff at a specific point while setting out.



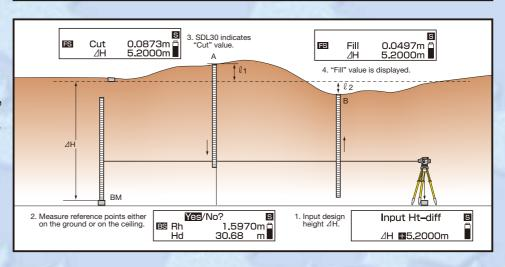
Height Measurement

Determine the heights of ceilings, trees, bridges, road signs and other items with ease using the Height Difference Measurement Function. Measure the staff on the ground directly beneath the measuring point, then flip the staff upside down and set it on the measuring point. The SDL30 automatically identifies the staff attitude and calculates the height.

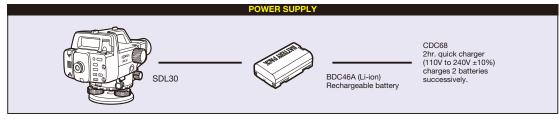


Ceiling Leveling

Level ceilings by positioning inverted staves and using the Setting Out Height Difference function. Reference points can be located either on the ground or on the ceiling. A detachable circular level can also be attached to an inverted



	e HAB-code appearing here may be used v SDL30 Specif	
HEIGHT ACCURACY	Electronic measurement	0.6mm (0.03in.) (With Invar RAB-Code Staves)
Standard deviation for		1.0mm (0.04in.) (With Fiberglass RAB-Code Staves)
1km double-run leveling	Visual measurement	1.0mm (0.04in.) (With Fiberglass RAB-Code Staves)
DISTANCE ACCURACY	Electronic measurement	Up to 10m (33ft.): Within ±10mm (±0.4in.)
Standard deviation	(Invar and Fiberglass RAB-Code staves)	10 to 50m (33 to160ft.): ±0.1% x D
	(3 3 ,	Over 50m (160ft.): ±0.2% x D
		(D=measuring distance, unit: m)
Measuring mode		Single/Repeat/Average/Tracking (selectable)
Measuring range	Electronic measurement	
	(Invar and Fiberglass RAB-Code staves)	1.6 to 100m (5.3 to 328ft.)
Minimum display	Height	Single, Repeat or Average mode: 0.0001m / 0.001m, 0.001ft. / 0.01ft. or 1/8in
		Tracking mode: 1mm, 0.01ft. or 1/8in.
	Distance	Single, Repeat or Average mode: 0.01m (0.1ft. or 1in.)
		Tracking mode: 0.1m, 1ft.
Measuring time		Single, Repeat or Average mode: Less than 3s
		Tracking mode: Less than 1s
Telescope	Magnification	32x
	Image	Erect
	Objective aperture	45mm
	Field of view	1°20' (2.3m at 100m)
	Resolving power	3"
	Minimum focus	1.5m (5.0ft.)
	Stadia	Multiplication constant: 100, Additive constant: 0
Compensator	Type	Pendulum compensator with magnetic damping system
	Working range	More than ±15'
Data storage	Capacity	2000 points (64KB)
(Internal memory)	Job control	Up to 20 jobs (job name definable)
	Point number	Auto Incremental / Definable
	Attribute	Selectable
	Interface port	RS-232C compatible
	Baud rate	38400 / 19200 / 9600 / 4800 / 2400 / 1200 bps
	Data output format	CSV / SDR2x (selectable)
Sensitivity of circular level		10'/2mm
Horizontal circle		Graduation 1° (1gon) / Estimation 0.1° (0.1gon)
Display		Graphic LCD, 128 x 32 dot matrix with display illumination
Water resistance		Complies with IPX4 (IEC60529)
Operating temperature		-20°C to 50°C (-4°F to 122°F)
Power supply	Battery BDC46A	Rechargeble Lithium-ion, 7.2V
	Working duration at 25°C (77°F)	More than 8.5 hours
	Charging time at 25°C (77°F)	Less than 2 hours with CDC68 quick charger
Size	- , ,	W158 x D257 x H182mm (W6.2 x D10.1 x H7.2in.)
Weight with battery		2.4kg (5.3lb)



SDR Series Data Collectors

Measurement data can be logged in Sokkia's SDR series data collectors which have a complete library of surveying programs that can be used with Sokkia total stations and GPS receivers.

Invar RAB-Code Staves

RAB-Code on one side

BIS20: 1.9305m (6.333ft.),1 section, 4.3kg (9.5lb.) BIS30: 2.9725m (9.725ft.),1 section, 5.5kg (12.2lb.)

Fiberglass RAB-Code Staves
Front: RAB-Code, Reverse: graduated BGS40: 4.0m (13.3ft), 3 sections, 2.4kg (5.3lb.) BGS50: 5.0m (16.7ft), 4 sections, 3.0kg (6.6lb.) BGS50G3: 5.0m (16.7ft), 4sections, 3.0kg (6.6lb.), feet / 10th / 100th

Aluminum RAB-Code Reflective Staff

Front: RAB-Code, Reverse: graduated on reflective surface BRS55: 5.0m (16.7ft), 5 sections, 1.95kg (4.3lb.)

Aluminum RAB-Code Staff

Front: RAB-Code, Reverse: graduated BAS55: 5.0m (16.7ft), 5 sections, 1.9kg (4.3lb.)

Optional Accessories

DE23: Diagonal Eyepiece GS60L: Circular Level for staff

Standard Configuration

SDL30 comes with an internal BDC46A battery, CDC68 charger, EDC113A/B/C power cable, dust cover, tool kit, operator's manual and a carrying case.

Sokkia is a trademark of Sokkia Co., Ltd. Product names mentioned in this brochure are trademarks of their respective owners. Product colors in this brochure may vary slightly from those of the actual products owing to limitations of the printing process. Designs and specifications are subject to change without notice.



SOKKIA CO., LTD. Head Office, Japan Phone +81-46-248-7984 www.sokkia.co.jp ISO9001 Certified (JQA-0557)

SOKKIA CORPORATION Head Office U.S.A. Phone +1-913-492-4900 www.sokkia.com

SOKKIA CORPORATION Head Office Canada Phone +1-905-238-5810 www.sokkia.com

SOKKIA LATIN AMERICA Head Office Latin America Phone +1-305-599-4701 www.sokkia.com

SOKKIA PTY. LTD. Head Office Australia, New Zealand and South Pacific Phone +61-2-9638-2400 www.sokkia.com.au SOKKIA B.V. Head Office Europe & other CIS countries Phone +31-(0)36-5496000 www.sokkia.net

SOKKIA KOREA CO., LTD. Head Office Republic of Korea Phone +82-2-514-0491 www.sokkia.co.kr

SOKKIA SINGAPORE PTE, LTD. Head Office South & Southeast Asia. Middle East, and Africa Phone +65-6479-3966 www.sokkia.com.so

SOKKIA SURVEYING INSTRUMENTS TRADING (SHANGHAI) CO., LTD. Shanghai Office, People's Republic of China Phone +86-21-63541844 www.sokkia.com.cn SOKKIA SURVEYING INSTRUMENTS TRADING (SHANGHAI) CO., LTD. Beijing Office People's Republic of China Phone +86-10-65056066 www.sokkia.com.cn